








DUAL

RICH SUV HERITAGE, DYNAMIC DUAL DNA

The RAV4 Plug-in Hybrid combines our most powerful Hybrid technology yet with outstanding EV capability to power you further, cleaner. Underneath its sophisticated design, the dual energy delivered by our fourth-generation Hybrid technology and high-capacity, lithium-ion battery allows you to enjoy instant acceleration and class-leading range.





CLEAN

INSTANT POWER, UNRIVALLED EFFICIENCY

Powerful, dynamic and sure-footed, the RAV4 Plug-in Hybrid delivers a performance that's in a class of its own. Equipped with a 2.5 litre Petrol Hybrid powertrain with intelligent all-wheel-drive system (AWD-i*), it sprints from 0–62 mph in just 6.0 seconds, thanks to its impressive traction and formidable 306 DIN hp output.

Best-in-class CO₂ emissions (22 g/km) and fuel consumption (282.4 mpg) show the RAV4 Plug-in Hybrid has the efficiency to match its effortless performance. A new 18.1 kW lithium-ion battery means you can travel for more than 46 miles[§] on pure EV power, while the car's 6.6 kW on-board charger provides a full battery charge in 2.5 hours.







Your way to true EV

Switch seamlessly from Hybrid to pure EV through the four-mode drive selector. The default EV mode allows the RAV4 Plug-in Hybrid to travel more than 46 miles[§] and up to 111 mph on zero-emission, electric power alone. When the battery is empty, simply let the RAV4's efficient Hybrid system power you on to your destination.

2.5 PETROL PLUG-IN HYBRID AWD-i AUTOMATIC Power 306 DIN hp

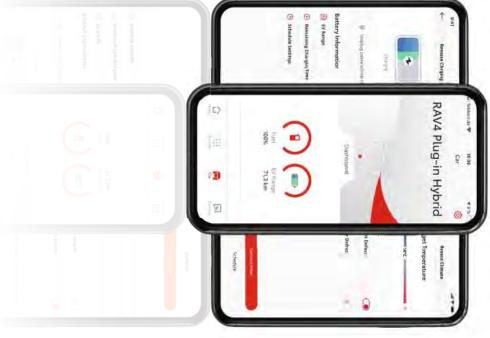
Fuel consumption* **282.4 mpg** CO₂ emissions* **22 g/km** 0–62 mph **6.0 seconds**

^{*} AWD-i - Intelligent All Wheel Drive Combined cycle.

[§] Battery charge and driving conditions permitting.

Connectivity

Alongside Apple CarPlay™ and Android Auto™ to handle music, calls and more, the MyT smartphone app allows you to check battery level, programme recharging times and even pre-cool or pre-heat the RAV4's cabin.



Interior

From a Head Up Display and 9-speaker JBL® Premium Sound System* to wireless mobile phone charging[§] and a 220V boot power outlet, the RAV4's refined interior delivers uncompromising comfort and convenience.





STYLE

REFINED AND CONNECTED, THE IDEAL SPACE TO RECHARGE

The RAV4 Plug-in Hybrid's stylish cabin provides the ideal setting for quiet, effortless performance. Sporty leather seats* and a large panoramic roof* guarantee that journeys in the spacious, refined interior are airy and comfortable, while a 520 litre boot provides flexible loadspace with minimal battery intrusion.

For seamless access to the car's entertainment and connectivity, the intuitive dashboard boasts a 9" touchscreen with our latest multimedia system and smartphone integration. Features such as cabin preconditioning and real-time navigation are delivered by a suite of MyT Connected Services, while a wide range of advanced safety technologies helps to protect everyone, inside and out the car.



afety

The RAV4 Plug-in Hybrid does even more to keep you and others around you safe. Its advanced Toyota Safety Sense technologies are now more intelligent, to help you drive with confidence and peace of mind.

- Pre-Collision System with Cyclist Detection
- Pre-Collision System with Day and Night-time Pedestrian Detection
- Full-range Adaptive Cruise Control
- Intelligent Adaptive Cruise Control
- Lane Departure Alert with Steering Control
- Lane Trace Assist
- Automatic High Beam
- Road Sign Assist

^{*} Only available on Dynamic Premium grade.

[§] Only available on Dynamic & Dynamic Premium grade.

DESIGN





- Reversing camera
- Heated front & rear seats
- Fast Charge 32A Mennekes cable — Power-height-adjustable, sliding and reclining drivers seats with power-adjustable lumbar support
- Electric heated auto-retractable door mirrors with puddle lights
 — LED Dual-beam Projector headlights
- Remote Dual-zone automatic air — Smart Entry & Push-button start
- conditioning
- Front & Rear parking sensors
- Dual exhaust
- eCall emergency call system
- Tyre Repair Kit (TRK)

Optional features

- Essential Protection Pack — Protection+ Pack
- Chrome Pack
- Side Steps
- Detachable Tow Bar

DYNAMIC





- Optional features

 Essential Protection Pack

 Protection+ Pack
- Detachable Tow Bar

=

DYNAMIC PREMIUM

Main features

- (additional to Dynamic) Black leather seats
- Toyota Skyview® panoramic roof
- JBL® Premium Sound System with 9 speakers
- Head Up Display (HUD)
- Driver & front passenger air-ventilated seats
- Memory function on driver seat
- Power-sliding and reclining front passenger seat

Optional features


- Essential Protection Pack — Protection+ Pack
- Chrome Pack
- Side Steps
- Detachable Tow Bar





STAND OUT

protection plate is designed to protect your paintwork With a tough, polished steel finish the bumper



1. Rear Bumper Protection Plate

mud resistant.



2. Boot Liner

Made of durable, tough plastic which is water and

3. Front & Rear Mud Flaps

car in showroom condition.

Protection Pack will help keep your both inside and out, the Essential

Offering your car greater protection

ESSENTIAL PROTECTION

onto your car's body. Designed to minimise mud, stones and water spray



PROTECTION+

The Protection+ Pack includes all of the components of the Essential Protection Pack plus the following component.

4. Rubber Floor Mats

Easy to clean and reliable in all scenarios.



SIDE STEPS

The side steps enhance the appeal of your car whilst making it easier for you to access the vehicle and roof accessories.



Visit www.toyota-europe.com or go to your local Toyota retailer for details of the full accessories range.

6

STAND OUT

CHROME PACK

Designed to make sure your RAV4 Plug-in stands out from the rest.

1. Chrome Side Sills & Lower Boot Garnish

DETACHABLE TOW BAR

The detachable tow bar ensures that you have full towing capability, at all times, available with either 7 or 13pin primary hook-up.



Visit www.toyota-europe.com or go to your local Toyota retailer for details of the full accessories range.













6. Roof Box

5. Bicycle Holder

4. Cross Bars



8X8 Obsidian Blue*

BODY COLOURSAvailable on Design grade ONLY.

1_{G3 Decuma grey*}

1D6 Silver Blade*

070 White pearls

040 Pure White

SHADES

From Obsidian Blue to Scarlet Flare, a range of striking colours are available to reflect your personality.

218 Galaxy Black Roof

2SC Scarlet Flare Bi-tones

2RA Obsidian Blue Bi-tone*

^{2QZ}D_{ecuma} Grey Bi-tone*


^{2QY Silver Blade Bi-tone*}

^{2QJ} White Pearl Bi-tones</sup>

*Metallic paint.

§ Pearlescent paint.





FINISHING

WHEELS & TRIMS

RAV4 Plug-in Hybrid has distinctive 18" and 19" machined-face alloy wheels. Inside the new RAV4, black trim options range from Dynamic sports seats to genuine black leather with contrasting red stitching, to add an extra touch of sportiness.



18" grey machined-face alloy wheels (5-spoke) Standard on Desig



19" black machined-face alloy wheels (5-spoke)
Standard on Dynamic & Dynamic Premium

SPECIFICATIONS

ENVIRONMENTAL PERFORMANCE

2.5 Petrol Plug-in Hybrid AWD-i (306 hp) Automatic

CO ₂ Combined WLTP (g/km)	22
Fuel Economy – Combined Max WLTP (mpg)	282.4
Fuel Grade – recommended	95 or more
Fuel tank capacity	55
Euro class	EURO 6 AP
Carbon monoxide, CO (mg/km)	126.1
Hydrocarbons, THC (mg/km)	13.3
Hydrocarbons, NMHC (mg/km)	11.5
Nitrogen Oxides, NOx (mg/km)	4.2
Sound Level Drive by (dB(A))	64.0

ENGINE

	^\\\\\\\\\\\\\\\\\\\\\\\\\\\\\\\\\\\\
בווטוופ נטעמ	7,07,7
Number of cylinders	4 cylinder, in line
Valve mechanism	16-Valve DOHC, VVT-iE (Intake),
	VVT-i (Exhaust)
Fuel injection system	Fuelinjection
Displacement (cc)	2487
Bore x stroke (mm x mm)	87.50 x 103.48
Compression ratio	14.01:1
Maximum output (kW@rpm)	225
Maximum output (DIN hp)	306
Maximum torque (Nm@rpm)	227/3200-3700
Total hybrid system output (kW)	225
Total hybrid system output (DIN hp)	306

Electric front motor

Туре	Permanent magnet synchronous motor
Maximum output (kW)	134
Maximum torque (Nm)	270

Hybrid vehicle battery

Capacity Ah (hr) 51	Number of modules 96	Type

TRANSMISSION

Transmission type	
Automatic	

PERFORMANCE

Drag coefficient	Acceleration 0-62 mph (secs)	Maximum speed (mph)
0.338	6	111

WEIGHTS & TOWING CAPACITY

Gross train weight – total (kg) Gross vehicle weight – total (kg)	4010 2510
Kerb weight / unladen weight (kg)	1930-1995
Maximum trailer weight – braked (kg)	1500
Maximum trailer weight – unbraked (kg)	750
Gross vehicle weight – front (kg)	1265
Gross vehicle weight – rear (kg)	1315

Driving Cycle test procedure (NEDC). All CO₂ figures quoted are NEDC equivalent. All mpg figures quoted are WLTP figures. reflect real life driving results. All models and grades are certified according to the World Harmonised Light Vehicle Test Procedure (WLTP), which replaces the New European Figures are provided for comparative purposes; only compare fuel consumption and CO2 figures with other cars tested to the same technical procedures. These figures may not

SUSPENSION

Suspension front	MacPherson strut
Suspension rear	Double wishbone

BRAKES

Brakes rear Ventilate	Brakes front Ventilate
ıtilated disc 1-cylinder	lated disc 2-cylinder

EXTERIOR DIMENSIONS

Wheelbase (mm)	Overhang rear (mm)	Overhang front (mm)	Rear tread (mm)	Front tread (mm)	Exterior height (mm)	Exterior width (mm)	Exterior length (mm)
2690	1000	910	1630	1600	1690	1855	4600

INTERIOR DIMENSIONS

Number of seats	G.
Interior length (mm)	1890
Interior width (mm)	1515
Interior height (mm)	1210* / 1230

LUGGAGE VOLUME

Luggage capacity (laden to tonneau cover) (l)	520
Luggage capacity (rear seats down,	
laden to roof) (I)	1604
5-seat mode (laden to roof) (l)	657
2-seat mode (laden to roof) (l)	1604
Load volume (m³)	0.52

STEERING

Turning radius tyre (m)	
5.7	

OFF ROAD

Min. running ground clearance (mm)	190
Approach angle (°)	17.5
Departure angle (°)	20
Ramp break-over angle (°)	16.4
Limit angle of vehicle turnover (°)	52
Climbing angle (°)	18
Wading depth (mm)	500

WHEELS	Design	Dynamic	Dynamic Premium
Tyre Repair Kit (TRK)	•	•	•
18" grey machined-face alloy wheels (5-spoke)	•	I	I
19" black machined-face alloy wheels			
(5-spoke)	I	•	•

 \bullet = Standard \circ = Optional - = Not Available * Dynamic Premium grade.

EQUIPMENT

EXTERIOR STYLING	Design	Dynamic	Dynamic Premium
Black front and rear under-run	•	•	•
Body-coloured door handles	•	•	•
LED front light guide	•	•	•
LED rear light guide	•	•	•
Privacy Glass	•	•	•
Black shark-fin antenna	•	•	•
Black door mirrors	•	•	•
Black rear spoiler	•	•	•
Black bi-tone roof	•	•	•
Black front and rear bumper	•	•	•
Honeycomb upper front grille	•		

EXTERIOR COMFORT	Design	Dynamic	Premium
Smart Entry & Push-button start		•	•
Auto headlights		•	•
Auto wipers		•	•
Auto-retractable door mirrors		•	•
Electric heated power-adjustable door mirrors	•	•	•
Follow-me-home headlights	•	•	•
Power boot •		•	•
Puddle lights		•	•
Toyota Skyview® panoramic roof	1	ı	•
7.5m cable with home charging plug	•	•	•
Fast charger (6.6 kW)	•	•	•

INTERIOR STYLING	Design	Dynamic	Dynamic Premium
3-spoke leather steering wheel	•	•	•
Electronic parking brake	•	•	•
Leather gear shift	•	•	•
Blue ambient lighting on open tray and front cup holders	•	•	•
Satin chrome interior door handles	•	•	•
Soft-touch texture on lower dashboard	•	•	•

INTERIOR COMFORT	Design	Dynamic	Dynamic Premium
12V power outlets – front & boot	•	•	•
220V power socket – boot	•	•	•
60:40 split-folding rear seats	•	•	•
7" coloured multi-information display	•	•	•
Adaptive Cruise Control (ACC) switch on steering wheel	•	•	•
Adjustable Speed Limiter (ASL) switch on steering wheel	•	•	•
Assist grips – front and rear	•	•	•
Audio, multimedia and telephone switches on steering wheel	•	•	•
Automatic High Beam (AHB) on/off switch	•	•	•
Bootlight	•	•	•
Central armrests – front & rear	•	•	•
Child safety door lock	•	•	•
Clean air and pollen filters	•	•	•

INTERIOR COMFORT	Design	Dynamic	Premium
Driver & front passenger air ventilated seats	I	l	•
Driver & front passenger personal lights	•	•	•
Electric Power Steering (EPS)	•	•	•
Electrochromatic auto-dimming rear-view mirror	•	•	•
Front & rear power windows with			
auto up & down function	•	•	•
Front footwell lights	•	•	•
Head Up Display (HUD)	I	I	•
Heated driver & front passenger seats	•	•	•
Heated rear seats	•	•	•
Illuminated entry system	•	•	•
Lane Departure Alert (LDA) switch on steering wheel	•	•	•
Manual telescopic steering wheel	•	•	•
Manual tilt steering wheel	•	•	•
Manually sliding and reclining front passenger seat	•	•	I
Memory function on driver seat	I	I	•
Driver & front passenger sun visors with mirror & light	•	•	•
Power-height-adjustable, sliding and reclining driver seat with power-adjustable lumbar support	•	•	•

INTERIOR COMFORT	Design	Dynamic	Dynamic Premium
Power-sliding and reclining front passenger seat	I	I	•
Rear passenger air vents	•	•	•
Rear window wiper	•	•	•
Reclining rear seats	•	•	•
Remote dual-zone automatic air conditioning	•	•	•
Speed-detecting automatic door lock	•	•	•
Voice recognition switch on steering wheel	•	•	•
Wireless mobile phone charger	I	•	•

Dynamic Premium

STORAGE	Design	Dynamic	Dynamic Premium
Boot underfloor storage	•	•	•
Coats hooks – 2 rear	•	•	•
Driver & passenger seatback pockets	•	•	•
Front bottle and cup holders	•	•	•
Lockable glovebox	•	•	•
Rear bottle and cup holders	•	•	•
Rear console box	•	•	•
Retractable tonneau cover	•	•	•
Sunglasses holder*	•	•	I

- = Standard 0 = Optional — = Not Available
- * Sunglasses holder not available with JBL® Premium sound system

EQUIPMENT

MULTIMEDIA	Design	Dynamic	Dynamic Premium
Toyota Touch® 2 with Go navigation	•	•	•
9" Toyota Touch® 2 multimedia system			
with Smartphone integration including			
Apple CarPlay™ & Android Auto™	•	•	•
6 speakers	•	•	I
9 speakers	I	1	•
Bluetooth® connectivity	•	•	•
Digital Audio Broadcast (DAB)+	•	•	•
JBL® Premium Sound System	I	I	•
Rear USB connectors x 2	•	•	•
Front armrest USB connectors x 2	•		•

SAFETY	Design	Dynamic	Dynamic Premium
Front and rear parking sensors	•	•	•
Reversing camera	•	•	•
Pre-Collision System Cyclist Detection	•	•	•
Pre-Collision System with Day & Night- time Pedestrian Detection	•	•	•
Lane Departure Alert (LDA)			
with steering control	•	•	•
Automatic High Beam (AHB)	•	•	•
Intelligent Adaptive Cruise Control	•	•	•
Adjustable Speed Limiter (ASL)	•	•	•
Anti-lock Braking System (ABS) with Electronic Brake force Distribution (EBD)	•	•	•
Blind Spot Monitor (BSM)	•	•	•
Brake Assist (BA)	•	•	•
Driver Attention Alert	•	•	•
eCall emergency call system	•	•	•
Emergency Brake-light Signal (EBS)	•	•	•
Front fog lights	•	•	•

Glass-breaking alarm sensors • • Hill-start Assist Control (HAC) • • Immobiliser • • Intrusion Alarm • • Lane Trace Assist • • LED daytime running lights • • LED high mounted stop light • • LED rear brake lights • • Memory on speed limiter • • Motion sensor alarm • • Rear Cross Traffic Alert (RCTA) • • Tilt detection sensors • • Trailer Sway Control (TSC) • • Tyre Pressure Monitoring System (TPMS) • • Vehicle Stability Control (VSC) • •	SAFETY	De	Design I	Dynamic	Dynamic Premium	SAFETY	Design	Dynamic
Hill-start Assist Control (HAC) Immobiliser Intrusion Alarm Lane Trace Assist LED daytime running lights LED dual-beam projector headlights LED high mounted stop light LED rear brake lights Memory on speed limiter Motion sensor alarm Rear Cross Traffic Alert (RCTA) Tilt detection sensors Trailer Sway Control (TSC) Tyre Pressure Monitoring System (TPMS) Vehicle Stability Control (VSC) Vehicle Stability Control (VSC) Vehicle Stability Control (VSC) Vehicle Stability Control (VSC) Vehicle Stability Control (VSC)	eaking alarm	nsors		•	•	Supplemental Restraint System (SRS)		
Immobiliser Intrusion Alarm Lane Trace Assist LED daytime running lights LED dual-beam projector headlights LED high mounted stop light LED rear brake lights Memory on speed limiter Motion sensor alarm Rear Cross Traffic Alert (RCTA) Tilt detection sensors Trailer Sway Control (TSC) Tyre Pressure Monitoring System (TPMS) Vehicle Stability Control (VSC) Vehicle Stability Control (VSC)	t Assist Contro	(HAC)			•	airbags – 7 airbags	•	•
Intrusion Alarm Lane Trace Assist LED daytime running lights LED dual-beam projector headlights LED high mounted stop light LED rear brake lights Memory on speed limiter Motion sensor alarm Rear Cross Traffic Alert (RCTA) Tilt detection sensors Trailer Sway Control (TSC) Tyre Pressure Monitoring System (TPMS) Vehicle Stability Control (VSC) Vehicle Stability Control (VSC) Vehicle Stability Control (VSC)	ser	•		•	•	Driver & front passenger Whiplash Injury	•	•
Lane Trace Assist LED daytime running lights LED dual-beam projector headlights LED high mounted stop light LED rear brake lights Memory on speed limiter Motion sensor alarm Rear Cross Traffic Alert (RCTA) Tilt detection sensors Trailer Sway Control (TSC) Tyre Pressure Monitoring System (TPMS) Vehicle Stability Control (VSC) Vehicle Stability Control (VSC) Vehicle Stability Control (VSC)	Alarm	•	_	•	•	ressering (wir) seats		
LED daytime running lights LED dual-beam projector headlights LED high mounted stop light LED rear brake lights Memory on speed limiter Motion sensor alarm Rear Cross Traffic Alert (RCTA) Tilt detection sensors Trailer Sway Control (TSC) Tyre Pressure Monitoring System (TPMS) Vehicle Stability Control (VSC) Vehicle Stability Control (VSC)	CA Assist	•			•	Front passenger airpag detector	•	•
LED daytime running lights LED dual-beam projector headlights LED high mounted stop light LED rear brake lights Memory on speed limiter Motion sensor alarm Rear Cross Traffic Alert (RCTA) Tilt detection sensors Trailer Sway Control (TSC) Tyre Pressure Monitoring System (TPMS) Vehicle Stability Control (VSC)	5 5 5 5 5 5 5 5 5 5 5 5 5 5 5 5 5 5 5 5					Front and rear seat belt reminder	•	•
LED high mounted stop light LED rear brake lights Memory on speed limiter Motion sensor alarm Rear Cross Traffic Alert (RCTA) Tilt detection sensors Trailer Sway Control (TSC) Tyre Pressure Monitoring System (TPMS) Vehicle Stability Control (VSC) Vehicle Stability Control (VSC)						ISOFIX child restraint system	•	•
LED high mounted stop light LED rear brake lights Memory on speed limiter Motion sensor alarm Rear Cross Traffic Alert (RCTA) Tilt detection sensors Trailer Sway Control (TSC) Tyre Pressure Monitoring System (TPMS) Vehicle Stability Control (VSC) Vehicle Stability Control (VSC)	l-beam projec	r headlights •		•	•			•
LED rear brake lights • • Memory on speed limiter • • Motion sensor alarm • • Rear Cross Traffic Alert (RCTA) • • Tilt detection sensors • • Trailer Sway Control (TSC) • • Tyre Pressure Monitoring System (TPMS) • • Vehicle Stability Control (VSC) • •	mounted sto	light		•	•			
Memory on speed limiter Motion sensor alarm Rear Cross Traffic Alert (RCTA) Tilt detection sensors Trailer Sway Control (TSC) Tyre Pressure Monitoring System (TPMS) Vehicle Stability Control (VSC) Vehicle Stability Control (VSC)	brake lights	•			•	Real fleadrests (3)		
Motion sensor alarm Rear Cross Traffic Alert (RCTA) Tilt detection sensors Trailer Sway Control (TSC) Tyre Pressure Monitoring System (TPMS) Vehicle Stability Control (VSC)	on speed limi	•		•	•	PERFORMANCE, TRANSPORT		
Rear Cross Traffic Alert (RCTA) Tilt detection sensors Trailer Sway Control (TSC) Tyre Pressure Monitoring System (TPMS) Vehicle Stability Control (VSC)	ensor alarm	•		_	•	& PROTECTION	Design	Dynamic
Tilt detection sensors Trailer Sway Control (TSC) Tyre Pressure Monitoring System (TPMS) Vehicle Stability Control (VSC)	ss Traffic Alert	RCTA)		•	•	Black roof rails	•	•
Trailer Sway Control (TSC) Tyre Pressure Monitoring System (TPMS) Vehicle Stability Control (VSC)	ction sensors	•		_	•	Dual exhaust pipes	•	•
Tyre Pressure Monitoring System (TPMS) Vehicle Stability Control (VSC)	vay Control (T	•		•	•	Drive mode selector	•	•
Vahicle Stability Control (VSC)	sure Monitorii	System (TPMS) •	_	•	•	Textile Floor mats	•	•
	tability Contro	(VSC)		•	•	• Standard O = Optional - = Not Available		


Dynamic Premium Dynamic Premium

• = Standard \circ = Optional - = Not Available

INSPIRING THE WORLD TO MOVE

Over 85 years of innovation have brought us our greatest mission yet: giving the freedom of movement to humankind. That's why Toyota is the Worldwide Official Mobility Partner of the International Olympic Committee and the International Paralympic Committee and proud partner of Team GB and Paralympics GB.

We are committed to making movement better for everyone, whether that be across a country, a city or across a room, because when you are free to move, anything is possible.



START YOUR START YOUR



OWNING YOUR ALL NEW RAV4 PLUG-IN

Servicing your Toyota

Toyota Service Pricing means you will be sure to know the cost of your service up front. Expertly trained technicians using only genuine Toyota parts will carry out your service at one of over 200 Authorised Toyota Service Centres. The technicians will advise you on the correct service for your vehicle based on the vehicle's age, mileage and service history.

For more information visit toyota.co.uk/owners/ servicing-and-aftercare/service-mot-maintenance

service Plans

Inflation-proof pricing with a monthly or one-off payment plan means one less thing to worry about. With Toyota Service Plans the price you're quoted is guaranteed for the duration of your plan. The service, parts and labour are all paid for either in monthly instalments or as a one-off payment at the beginning of your plan.

For more information visit toyota.co.uk/owners/ servicing-and-aftercare/service-mot-maintenance

Toyota Price Repairs

We offer transparent prices on a number of repair items for your Toyota giving you peace of mind when it comes to managing costs. Also don't forget we only use genuine Toyota parts, all of which come with at least 12 months' warranty (some even offer unlimited mileage warranties); and your vehicle will always be dealt with by a trained Toyota technician.

For more information visit toyota.co.uk/owners/parts-accessories/parts

Z Y

Whether you're a long-term owner or have recently taken delivery of a new Toyota, there are lots of reasons to join MyT. Packed with time-saving and convenient features, MyT ensures everything you need to manage your vehicle ownership is in one place. You'll also gain access to My Rewards where you can enjoy great offers and discounts from big brands on everything from family days out to pampering as well as everyday deals.

For more information visit toyota.co.uk/mytoyota or download the **MyT** app now available on iTunes and Android.

Toyota Accessories

Toyota accessories are designed and manufactured with the same care, quality and attention to detail as Toyota vehicles. Tailor-made for your Toyota, they fit perfectly and add a personal touch of style, comfort and practicality. Also, because they've been tested under the most severe conditions, you can have complete confidence in their reliability and durability.

For more information visit toyota.co.uk/owners/parts-accessories/parts

Toyota Roadside Assistance

When you buy a Toyota you will automatically receive 12 months' AA Roadside Assistance in the UK and Europe, free of charge. After the first year the cost of Toyota Roadside Assistance is £7 per month if paid by monthly Direct Debit, £72 per annum if paid by annual Direct Debit, and £76 per annum when paid by all other payment methods.*

For full terms and conditions please visit toyota.co.uk/owners/roadside-assistance





oyota Kelax

Up to 10 Years (100,000 miles) Toyota warranty

Every new Toyota is eligible to be covered by up to 10 years' manufacturer warranty through Toyota Relax. This is provided through an initial 3 years manufacturer warranty that can be extended with regular servicing at a Toyota dealer. 12 months warranty is included with every Toyota Service, up to 100,000 miles or 10 years, whichever comes first, giving you a chance to relax in the knowledge that you and your vehicle are in safe hands. Terms and conditions apply.

For full details, please ask your official Toyota Centre or visit toyota.co.uk/relax

Corrosion Cover

The 12-year unlimited mileage cover protects against rust perforation affecting sheet metal body panels as a result of a manufacturing fault. This warranty can also be transferred to any future owner throughout the 12-year period.

Rust and Paint Cover

The 3-year unlimited mileage cover protects against defects and surface rust as a result of a manufacturing fault.

Toyota Business Centre

Our Toyota Business Centre network promise you same-day access to a business manager or dedicated sales executive. With business offers and interactive wholelife cost modelling tools which consider emissions, fuel economy, servicing, insurance and residual value data, our advisers can accurately compare tax costs against any competitor. Whenever servicing is due, we can offer fixed-price servicing, free local vehicle collection and delivery (with wash and vac).

Special offers, fixed-price fleet servicing, specialist fleet insurance, business daily hire, Toyota Fleet Financial Services, extended test drives and a dedicated Business Centre Network are just some of the services business customers can expect from Toyota.

For more information visit toyota.co.uk/business-customers.

Toyota Motor Insurance

Toyota Motor Insurance is available for Toyota owners at competitive premiums. To obtain details of the benefits included and to arrange a quotation, please contact your local Toyota Centre or call 0800 350 500.

Flexible Finance from Toyota Financial Services All our plans offer easy budgeting and peace of mind, and AccessToyota brings these benefits

together in one flexible package.

Toyota Financial Services, Great Burgh, Burgh Heath, Epsom, Surrey, KT18 5UZ.

Finance subject to status to over 18s only. Indemnities may be required. Terms and conditions apply.

TFS is authorised and regulated by the Financial Conduct Authority.



^{*} Prices correct at time of going to print.



UNCOMPROMISING ENERGY

OYOTA.CO.UK

While every effort is made to reproduce accurate information, we reserve the right to change specifications, equipment and availability without prior notice. This brochure cannot be regarded as infallible (some of the vehicles shown may not be to exact UK specification), and as such does not constitute an offer for sale of any particular vehicle or specification. For the latest specification and availability, we ask that you contact your local Toyota Centre. Vehicle body colours may differ slightly

Quoted mpg and CO₂: Figures are provided for comparability purposes; only compare fuel consumption and CO₂ figures with other cars tested to the same technical procedures. These figures may not reflect real-life driving results. Fuel consumption and CO₂ produced varies significantly depending on a number of factors, including the accessories fitted (post-registration), driving style, conditions, speed and vehicle load

All models and grades are certified according to the World Harmonised Light Vehicle Test Procedure (WLTP), which replaces the New European Driving Cycle test

All CO_2 figures quoted are NEDC equivalent. This means the CO_2 figures are based on the new WLTP test procedure but calculated (using a standard European calculation method) to allow comparison with the NEDC test procedure. The NEDC equivalent figures will be used to calculate vehicle tax on first registration. All mpg

More information can be found by visiting: www.vehicle-certification-agency.gov.uk/fcb/wltp.asp

The official CO₂ figures for vehicles changed as from 6 April 2020, due to a change in the official method of calculation. CO₂ figures are used in the calculation of Vehicle Excise Duty (car tax) for new cars during their first year of registration. As a result, all CO₂ figures, car tax and recommended on the road prices for new vehicles are subject to change for vehicles registered after 6 April 2020. Please contact your local Toyota Centre for further information.

The use of the term 'Toyota Accessories' should not be taken to imply that the products on the accessory pages are actually manufactured by the Toyota Motor Corporation or Toyota (GB) PLC. Toyota (GB) PLC is continually updating and changing specifications of accessories and reserves the right to do so at any time without

© 2021 by Toyota Motor Europe NV/SA ('TME'). No part of this publication may in any way be reproduced without the prior written approval of Toyota (GB) PLC



Toyota UK



@ToyotaGB

GBNGV-0321B-RP June 2021